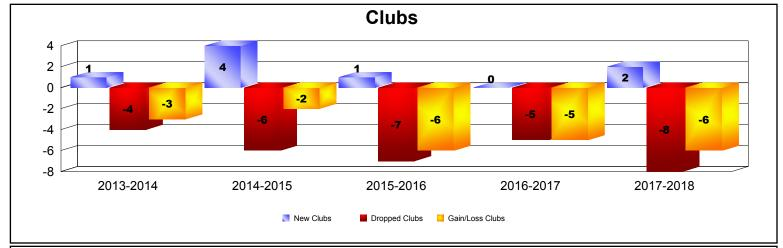
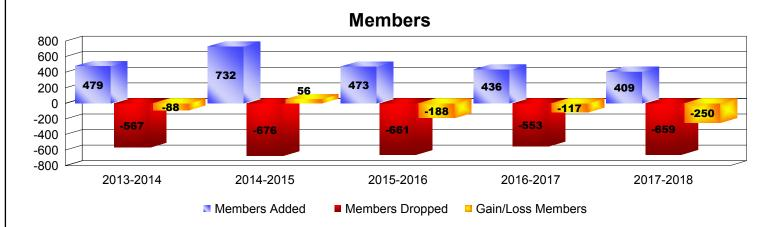
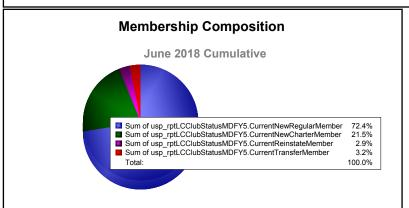
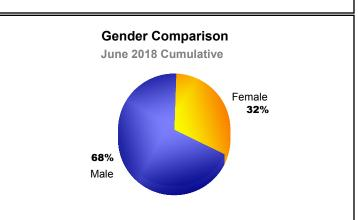
Multiple District 8 As of June 2018 Cumulative

Year	New Clubs	Dropped Clubs	Gain/ Loss Clubs	New Members	Charter Members	Reinstate Members	Transfer Members	Total Member Added	Total Members Dropped	Gain/ Loss Members
2013-2014	1	-4	-3	404	39	15	21	479	-567	-88
2014-2015	4	-6	-2	487	188	26	31	732	-676	56
2015-2016	1	-7	-6	403	35	20	15	473	-661	-188
2016-2017	0	-5	-5	396	3	19	18	436	-553	-117
2017-2018	2	-8	-6	296	88	12	13	409	-659	-250
Average	2	-6	-4	397	71	18	20	506	-623	-117









MBR0065 Page 1 of 1 12/7/2018 1:22:38PM